

31 October 2019

Openwork Graphene C3 Defensive Model Portfolio

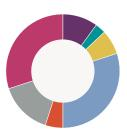
Portfolio Objective

The portfolio is designed for investors who are looking to minimise their exposure to risky assets for short periods of time. This might be someone who is looking to consolidate gains ahead of a specific objective or who is worried about the prevailing market conditions. As such, they will have a preference for outcomes that have a degree of certainty. While they understand that the value of their investment could fall or rise, the level of these is likley to be lower than portfolios which invest more in risky assets (like global equities). They know that this is not a long-term holding for their investment as the value is likely to diminish in real terms over time.

The portfolio is invested in a range of Omnis funds managed by highly regarded specialist fund managers who are experts in a particular field.

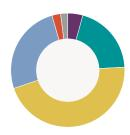
Strategic Asset Allocation

UK Equities	10.00%
US Equities	3.00%
Other Developed Market Equities	7.00%
UK Government Bonds	30.00%
UK Corporate Bonds	5.00%
Global Bonds	15.00%
Alternative Investments	30.00%



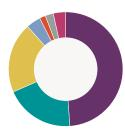
Asset Breakdown

Cash	4.27%
Equities	19.88%
Sovereign Bonds	45.67%
Corporate Bonds	25.71%
Other Bonds/Derivatives	2.45%
Mutual Funds	2.02%



Geographic Distribution

UK	48.84%
North America	19.66%
Europe ex UK	19.89%
Japan	4.11%
Asia Pacific ex Japan	1.69%
Emerging Markets	2.30%
Global	3.50%



Risk Range

Launch Date

The Openwork Partnership will risk-rate investors based on their answers to 10 questions and appropriate validation.



This portfolio is risk-rated as Limited Risk

(Note that it is not designed to be held as a medium to long-term investment.)

Yield	
The anticipated yield for this portfolio is	1.27%
Annual Management Charge	
The annual management charge for this portfolio is	0.56%
Ongoing Charges Figure	
The Ongoing Charges Figure for this portfolio is	0.62%
- 6 h 1 h	
Portfolio Holdings	
Omnis Income & Growth Fund Jupiter Asset Management	10.00%
Omnis US Equity Leaders Fund T.Rowe Price	2.75%
Omnis US Smaller Companies Fund T.Rowe Price	0.25%
Omnis European Equity Leaders Fund Fidelity International	1.25%
Omnis European Equity Opportunities Fund	1.00%
Onmis Japanese Equity Fund Schroder Investment Management	3.25%
Omnis Asia Pacific (ex. Japan) Equity Fund Veritas Asset Management	1.50%
Omnis UK Gilt Fund Columbia Threadneedle Asset Management	30.00%
Omnis Sterling Corporate Bond Fund Columbia Threadneedle Asset Management	5.00%
Omnis Global Bond Fund Schroder Investment Management	5.00%
Omnis Strategic Bond Fund Fidelity International	10.00%
Omnis Diversified Returns Fund Fulcrum Asset Management	15.00%
Omnis Short-Dated Bond Fund AXA Investment Managers	7.50%
Omnis Absolute Return Bond Fund Hermes Investment Management	7.50%

Discrete Annual Performance (as at 30 April 2021)

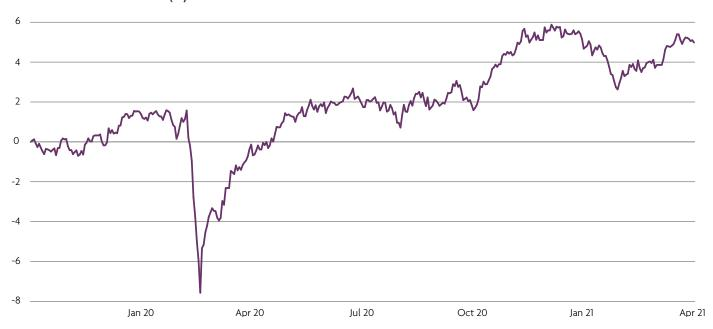
	30/04/2020	30/04/2019	30/04/2018	30/04/2017	30/04/2016
	30/04/2021	30/04/2020	30/04/2019	30/04/2018	30/04/2017
Portfolio	5.12%	-	-	-	-

The above figure shows the indicative performance of the Portfolio based on the assets being rebalanced back to the Strategic Asset Allocation on 1 July and 1 January. Your individual performance will depend on the date of your investment and the 6-monthly dates when your own portfolio is rebalanced.

When investing, it is always important to take a medium to long-term perspective. This is because shorter term periods can be much more volatile and deliver lower and sometimes negative returns, as illustrated by the rolling 12 month periods shown above.

Source: FE Analytics, total return bid-bid annualised alignment (to 31 March 2021), after ongoing fund charges.

Performance Since Launch (%)



Source: Openwork internal model, data to 30 April 2021.

Cumulative Performance

	1 Month	3 Months	6 Months	Year to date
Portfolio	1.10%	0.33%	3.36%	-0.54%

	1 Year	3 Years	5 Years	Since launch
Portfolio	5.12%	-	-	4.97%

Source: FE Analytics, data to 30 April 2021.



Past performance is not a guide to future performance. The value of an investment and any income from it can fall as well as rise as a result of market and currency fluctuations. You may not get back the amount you originally invested.

OTHER IMPORTANT INFORMATION: This document is issued by The Openwork Partnership, a trading style of Openwork Limited which is authorised and regulated by the Financial Conduct Authority (www.fca.org.uk) in the UK. Openwork's registered office is Washington House, Lydiard Fields, Swindon, SN5 8UB, Company No: 4399725. This document does not constitute an offer or invitation to any person, nor should its content be interpreted as investment or tax advice for which you should consult your adviser. The information and opinions it contains have been compiled or arrived at from sources believed to be reliable at the time and are given in good faith, but no representation is made as to their accuracy, completeness or correctness.