

# **Openwork Graphene C1 Balanced Model Portfolio**

#### Portfolio Objective

The portfolio is designed for a balanced investor. This is someone who is knowledgable about financial matters, and shows some interest in keeping up to date with them. They will have some experience of investment, including investing in products containing assets like shares and government bonds. They understand that the value of their investments could rise or fall.

The portfolio is invested in a range of Omnis funds managed by highly regarded specialist fund managers who are experts in a particular field.

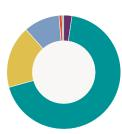
## Strategic Asset Allocation

UK Equities	30.00%
US Equities	15.00%
Other Developed Market Equities	15.00%
Emerging Markets Equities	10.00%
UK Government Bonds	14.00%
UK Corporate Bonds	6.00%
Global Bonds	5.00%
Alternative Investments	5.00%



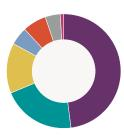
### Asset Breakdown

Cash	2.32%
Equities	68.38%
Sovereign Bonds	17.77%
Corporate Bonds	10.18%
Other Bonds/Derivatives	0.85%
Mutual Funds	0.50%



# Geographic Distribution

47.96%
20.80%
14.19%
5.10%
6.70%
4.27%
0.97%



#### Risk Range

The Openwork Partnership will risk-rate investors based on their answers to 10 questions and appropriate validation.



Launch Date	03 March 2014
Yield	
The anticipated yield for this portfolio is	1.40%
Annual Management Charge	
	0.60%
The annual management charge for this portfolio is	0.00%
Ongoing Charges Figure	
The Ongoing Charges Figure for this portfolio is	0.65%
Portfolio Holdings	
Omnis UK All Companies Fund	27.00%
Franklin Templeton Investments	
Omnis UK Smaller Companies Fund Franklin Templeton Investments	3.00%
Omnis US Equity Leaders Fund T.Rowe Price	13.50%
Omnis US Smaller Companies Fund T.Rowe Price	1.50%
Omnis European Equity Leaders Fund Fidelity International	4.00%
Omnis European Equity Opportunities Fund	4.00%
Onmis Japanese Equity Fund Schroder Investment Management	4.50%
Omnis Asia Pacific (ex. Japan) Equity Fund Veritas Asset Management	2.50%
Omnis Global Emerging Markets Equity Leaders Fund Fidelity International	5.00%
Omnis Global Emerging Markets Equity Opportunities & Somerset Capital Management	Fund 5.00%
Omnis UK Gilt Fund Columbia Threadneedle Asset Management	14.00%
Omnis Sterling Corporate Bond Fund Columbia Threadneedle Asset Management	6.00%
Omnis Global Bond Fund Schroder Investment Management	5.00%
Omnis Diversified Returns Fund Fulcrum Asset Management	2.50%
Omnis Short-Dated Bond Fund  AXA Investment Managers	1.25%
Omnis Absolute Return Bond Fund Hermes Investment Management	1.25%

#### Discrete Annual Performance (as at 30 April 2021)

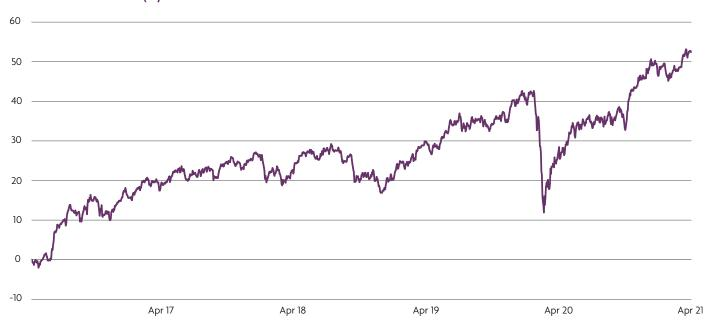
	30/04/2020	30/04/2019	30/04/2018	30/04/2017	30/04/2016
	30/04/2021	30/04/2020	30/04/2019	30/04/2018	30/04/2017
Portfolio	18.66%	-0.57%	4.21%	4.62%	18.86%

The above figure shows the indicative performance of the Portfolio based on the assets being rebalanced back to the Strategic Asset Allocation on 1 July and 1 January. Your individual performance will depend on the date of your investment and the 6-monthly dates when your own portfolio is rebalanced.

When investing, it is always important to take a medium to long-term perspective. This is because shorter term periods can be much more volatile and deliver lower and sometimes negative returns, as illustrated by the rolling 12 month periods shown above.

Source: FE Analytics, total return bid-bid annualised alignment (to 31 March 2021), after ongoing fund charges.

#### Five Year Performance (%)



Source: Openwork internal model, data to 30 April 2021.

#### **Cumulative Performance**

	1 Month	3 Months	6 Months	Year to date
Portfolio	2.65%	4.12%	14.85%	3.67%

	1 Year	3 Years	5 Years	Since launch
Portfolio	18.66%	22.94%	52.87%	65.41%

Source: FE Analytics, data to 30 April 2021.



Past performance is not a guide to future performance. The value of an investment and any income from it can fall as well as rise as a result of market and currency fluctuations. You may not get back the amount you originally invested.

OTHER IMPORTANT INFORMATION: This document is issued by The Openwork Partnership, a trading style of Openwork Limited which is authorised and regulated by the Financial Conduct Authority (www.fca.org.uk) in the UK. Openwork's registered office is Washington House, Lydiard Fields, Swindon, SN5 8UB, Company No: 4399725. This document does not constitute an offer or invitation to any person, nor should its content be interpreted as investment or tax advice for which you should consult your adviser. The information and opinions it contains have been compiled or arrived at from sources believed to be reliable at the time and are given in good faith, but no representation is made as to their accuracy, completeness or correctness.